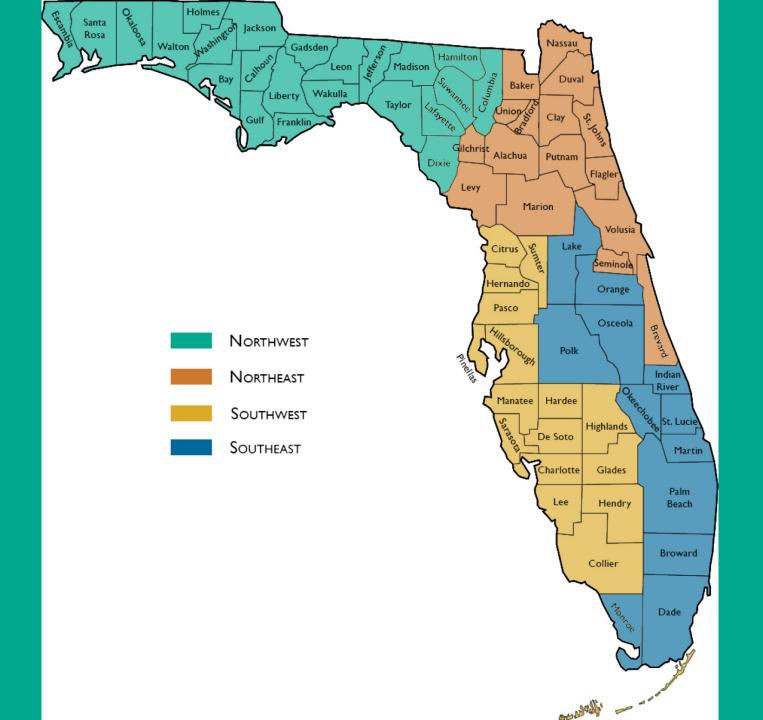


FOIL

November 14, 2017







2016-17 Celebrations

- 71% of Schools Graded "D" or "F" in 2016 Improved Their Grade in 2017
- 79% of Schools Graded "F" in 2016 Improved Their Grade in 2017
- 71% of Low-Performing Schools for which Turnaround Plans were presented before the State Board of Education in July 2016 Improved to a "C" or greater



Goal 1 – Highest Student Achievement

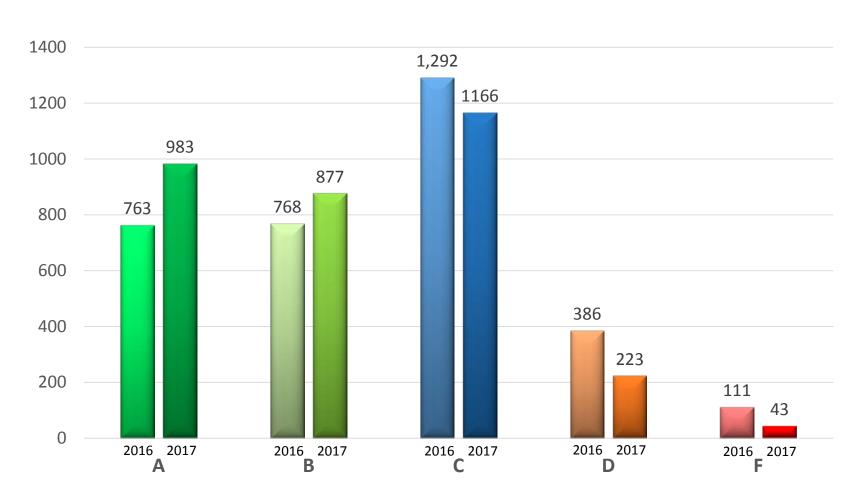
Metric 6: Reducing the Percent of Low-Performing Schools



Note: Percent of D and F Schools www.FLDOE.org

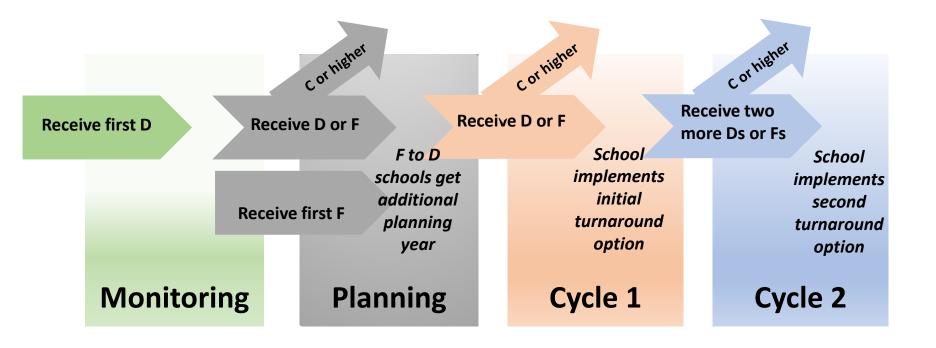


2016 and 2017 School Grades





OLD Differentiated Accountability (DA) Process





NEW DA Process





Receive second D



Receive first F

Targeted
Support &
Improvement

Cycle 1

School implements initial turnaround plan

3 Options

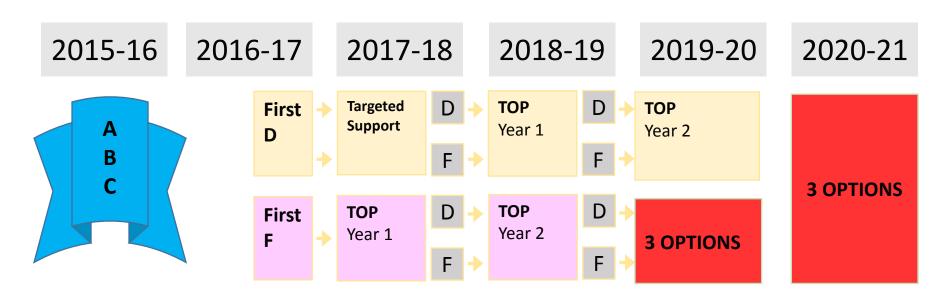
School implements second turnaround option:

either closure, charter, or external operator/entity



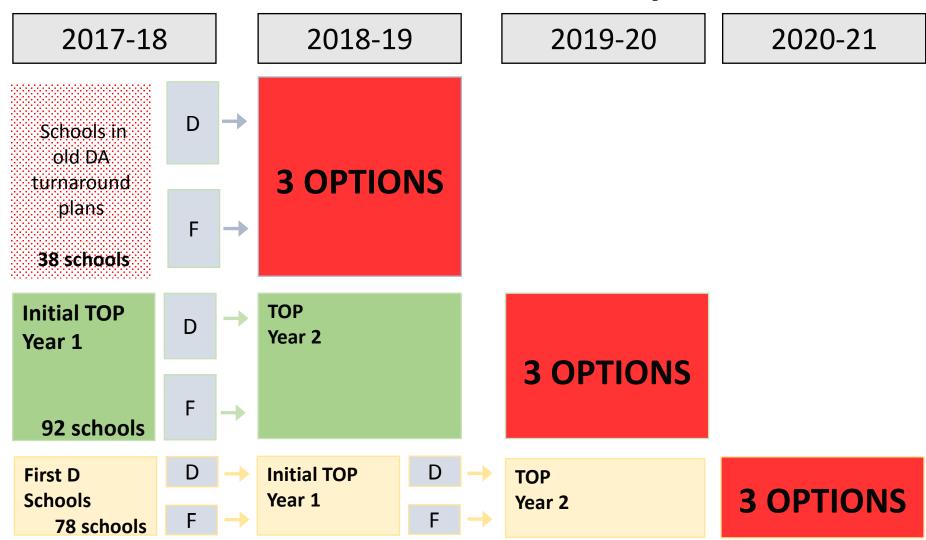
New Differentiated Accountability Flow

- This pattern represents the flow for districts and schools just entering DA in the 2017-18 school year.
- Schools that earned their first D in the 2016-17 school year will use the 2017-18 school year to plan for turnaround.
- Schools that earned their first F in the 2016-17 school year must implement a turnaround plan in the 2017-18 school year.





New Differentiated Accountability Flow





www.FLDOE.org







